

English and Digital for Girls' Education (EDGE)



Contents

Level 1	1
Introducing a friend	2
Meeting people	6
Not feeling well	10
At the shop	15
Online safety conversation	20
Study tips	23
Level 2	27
Reflection and Moving Forward	28
Kalpana's Plans	32
Planning a schedule: My future plans	35
Ruma's Sister	37
Jhamak Ghimire's story	40
Who Does What?	42
Struggle to Success	44
Change Is Possible	46
Level 3	49
Life Skills: Critical Thinking	
Healthy Body, Healthy Mind	52
Life Skills Self Care: Period Count	55
Relationships	58
Right to Education	61
Life Skills: Time Management	64
Answers - Level 1	67
Answers - Level 2	
Answers - Level 3	73



Level 1

This section consists of six different topics that will help you with your everyday English. You can either listen to the audio scripts from your SD card or read the transcripts and do the exercise. You can turn to the end of the booklet to check your answers.



Learn **English** Teens Listening skills practice: Introducing a friend - descriptors

Introducing a friend

Sumi, Pablo are friends. Sumi wants Pablo to meet her friend Greta.

Instructions - Do the preparation task first. Then listen to their conversation (audio1 introducing a friend) from your SD card and do the tasks that follow. If you do not have the audio, you can read the transcript and do the tasks.

www.britishcouncil.org/learnenglishteens

© The British Council, 2012 The United Kingdom's international organisation for educational opportunities and cultural relations. We are registered in England as a charity.



Learn**English** Teens

Listening skills practice: Introducing a friend - transcript

Transcript for Introducing a friend

Sumi: Hi, Pablo. How are you?

Pablo: Hi, Sumi. I'm fine, thanks.

Pablo, this is Greta. Sumi:

Pablo: Hi, Greta. I'm Pablo.

Greta: Hi. How are you?

Pablo: I'm fine, thanks. Where are you from, Greta?

Greta: I'm from Germany. Where are you from?

Pablo: I'm from Argentina. Nice to meet you.

Greta: Nice to meet you too.

www.britishcouncil.org/learnenglishteens

© The British Council, 2012 The United Kingdom's international organisation for educational opportunities and cultural relations. We are registered in England as a charity.

Introducing a friend Introducing a friend | 3



Learn**English** Teens Listening skills practice: Introducing a friend - exercise

Pablo

Listen to the conversation and do the exercises to practise and improve your listening skills.

Preparation

Do this exercise before you listen. Circle the best option for what people normally say when they first meet.

1. Hi, it's Pablo. / Hi, I'm Pablo.

Greta

- 2. Hi. Who are you? / Hi. How are you?
- 3. Where are you? / Where are you from?
- 4. You are nice. / Nice to meet you.

1. Check your understanding: gap fill

Do this exercise while you listen. Complete the gaps with the correct name.

Sumi

1	introduces Greta to Pablo.
2	is German.
3	is Argentinian.
	ck your understanding: gap fill exercise while you listen. Write the words to fill the gaps.
Sumi:	Hi, Pablo. How are you?
Pablo:	Hi, Sumi, thanks.
Sumi:	Pablo, this is Greta.
Pablo:	Hi, Greta Pablo.
Greta:	Hi. How are you?

www.britishcouncil.org/learnenglishteens

© The British Council, 2012 The United Kingdom's international organisation for educational opportunities and cultural relations. We are registered in England as a charity.



Learn**English** Teens Listening skills practice: Introducing a friend - exercise

Pablo: I'm fine, thanks	from, Greta?
Greta: I'm from Germany. Wh	nere are you from?
Pablo: I'm from Argentina	meet you.
Greta: Nice to meet you too.	
Discussion	
What questions do you like	e to ask when you meet new people?
Vocabulary Box	Write any new words you have learnt in this lesson.



Learn**English** Teens

Listening skills practice: Meeting people - descriptors

Meeting people

It's Makayla's first day at a new school and she's lost. Do you want to find out what happens to her?

Instructions - Do the preparation exercise first. Then listen to the audio (audio2_ meeting people) from your SD card and do the tasks that follow. If you do not have the audio, you can read the transcript and do the tasks.

www.britishcouncil.org/learnenglishteens

© The British Council, 2012 The United Kingdom's international organisation for educational opportunities and cultural relations. We are registered in England as a charity.



Learn**English** Teens

Meeting people | 7

Listening skills practice: Meeting people - transcript

Transcript for	r Meeting people
Gemma:	Hello.
Makayla:	Hi.
Gemma:	Are you OK? You look lost.
Makayla:	Er, yeah. I'm new at this school. I don't know anyone.
Gemma:	What's your name?
Makayla:	Makayla.
Gemma:	That's a cool name. How do you spell it, with a 'k' or a 'c'?
Makayla:	With a 'k'. What's your name?
Gemma:	I'm Gemma with a 'g'! What year are you in?
Makayla:	I'm in Year 11.
Gemma:	So am I. So, you're 16?
Makayla:	No, I'm 15. My birthday's in May.
Gemma:	Ah, OK. What class are you in?
Makayla:	I don't know yet. What class are you in?
Gemma:	I'm in 11B.
Makayla:	Oh no! I'm late!
Gemma:	Don't worry. Come with me, Makayla with a 'k', and we can ask my teacher about your class.
Makayla:	Really? Oh, thanks a lot.
Gemma:	Hello.
Makayla:	Hi.
Gemma:	Are you OK? You look lost.
Makayla:	Er, yeah. I'm new at this s I d know anyone.
Gemma:	What's your name?
Makayla:	Makayla.
Gemma:	That's a cool name. How do you spell it, with a 'k' or a 'c'?
Makayla:	With a 'k'. What's y n?
Gemma:	I'm Gemma with a 'g'! What year are you in?
Makayla:	l' i Year 11.
Gemma:	So am I. So, you're 16?
Makayla:	No, I' 15. My b i May.
Gemma:	Ah, OK. What class are you in?
Makayla:	I d k yet. What class are you in?
Gemma:	I'm in 11B.
Makayla:	Oh no! I' late!
Gemma:	Don't worry. Come with me, Makayla with a 'k', and we can ask my teacher about your class.
Makayla:	Really? Oh, t a l

www.britishcouncil.org/learnenglishteens

© The British Council, 2012 The United Kingdom's international organisation for educational opportunities and cultural relations. We are registered in England as a charity.

Meeting people



Learn**English** Teens Listening skills practice: Meeting people - exercise

Do the preparation exercise first. Then watch the video and follow the instructions to practise your

P	re	pa	ra	ti	0	n
---	----	----	----	----	---	---

Write the wo	ords in the	correct	order to	make	sentences	and	auestions.
WILL THE WO		COLLCCE	oraci to	HIGH	3011003	ana	questions.

1.	? OK you Are	
2.	school. I'm new this at	
3.	your ? name What's	
4.	do you it? spell How	
5.	birthday November. My in is	
6.	you in? class What are	
7.	lost. am I	
8.	yet. know don't I	

1. Check your understanding: true or false

Circle *True* or *False* for these sentences.

1.	It's Makayla's first day at a new school.	True	False
2.	Makayla knows a lot of people at the school.	True	False
3.	Gemma is friendly and helpful.	True	False
4.	Makayla is 18.	True	False
5.	Gemma and Makayla are both in Year 11.	True	False
6.	Gemma will help Makayla find her teacher.	True	False

www.britishcouncil.org/learnenglishteens

© The British Council, 2012 The United Kingdom's international organisation for educational opportunities and cultural relations. We are registered in England as a charity.



Learn**English** Teens

Listening skills practice: Meeting people - exercise

		Listeilli	j skilis practi	ce. Meeting pe	opie - exercise
		derstanding: or o put the conversa			
	I need	to go to the library	. Do you know wh	ere it is?	
	Where	do you need to go	?		
	Yes, I d	o. I'm going to the	library now. Let's	go together.	
	No pro	blem. Come with m	ie.		
	Hi, how	are you?			
	Really?	OK, great! Thank y	ou!		
	Hello. I'	'm OK, thanks bu	t I'm lost.		
in 1. I 2. How do 3. What	am you		spell th a 'p' or a 'b'? t school?	year	birthday
Discussi	on				
What do	you usually	say in English whe	en you meet some	eone new for the firs	st time?

www.britishcouncil.org/learnenglishteens



Learn**English** Teens

Listening skills practice: Not feeling well - descriptors

Not feeling well

Gemma and Jack are having a picnic. But Jack doesn't feel well. Do you want to know what happened to him?

Instructions - Do the preparation exercise first. Then listen to the audio (audio3_not feeling well) from your SD card and do the tasks that follow. If you do not have the audio, you can read the transcript and do the tasks.

www.britishcouncil.org/learnenglishteens

© The British Council, 2012 The United Kingdom's international organisation for educational opportunities and cultural relations. We are registered in England as a charity.



Learn**English** Teens

Listening skills practice: Not feeling well - transcript

Transcript for Not feeling well

Gemma: I love picnics. Hey Jack, do you want another sandwich?

Jack: Urgh, no thanks.

Gemma: Oh go on ... there's cheese and tomato or egg.

Jack: No, really, I'm fine.

Gemma: What about some chocolate cake?

Jack: Oh, no thanks, I ...
Gemma: What's wrong?

Jack: I ... I don't feel well.

Gemma: Yeah, you don't look too good.

Jack: Urgh ... I've got a headache.

Gemma: You're a bit red.

Jack: Yeah, can I have some water?

Gemma: Yeah, sure, here you are.

Jack: Thanks.

Gemma: It's very hot today. Do you want some sun cream?

Jack: No, I've got some, but can I wear your hat?

Gemma: Yeah, here you are. Come on, let's get out of the sun. It's too hot.

Jack: Yeah, let's go home.

...

Gemma: I love picnics. Hey Jack, do you want another sandwich?

Jack: Urgh, no t____.

Gemma: Oh go on ... there are cheese and tomato or egg.

Jack: No, really, I'__ fine. Gemma: What about some chocolate cake?

Jack: Oh, no t____.

Gemma: What's wrong?

Jack: I d feel well.

Gemma: Yeah, you don't look too good.

Jack: Urgh ... I' got a headache.

Gemma: You're a bit red.

Jack: Yeah, c_ I h__ some water?

Gemma: Yeah, sure, here you are.

Jack: Thanks.

Gemma: It's very hot today. Do you want some sun cream?

Jack: No, I've g__ some, but c__ I wear y__ hat?

Gemma: Yeah, here you are. Come on, let's get out of the sun. It's too hot.

Jack: Yeah, let's g home.

www.britishcouncil.org/learnenglishteens

© The British Council, 2012 The United Kingdom's international organisation for educational opportunities and cultural relations. We are registered in England as a charity.

Not feeling well Not feeling well



Learn**English** Teens

Listening skills practice: Not feeling well - exercise

Gemma and Jack are having a picnic. But Jack doesn't feel well ...

Do the preparation exercise first. Then watch the video and follow the instructions to practise your speaking.

Preparation

Match the things people say with the answers and write a-d next to the numbers 1-4.

How are you?

a. No, thanks.

Do you want another sandwich?

b. Yeah, let's go home.

Can I have some water?

c. I'm fine, thanks.

4...... It's too hot.

d. Yeah, sure, here you are.

1. Check your understanding: true or false

Circle *True* or *False* for these sentences.

1. Gemma likes picnics.

False

2. Jack wants another sandwich.

True

True

False

3. Jack doesn't feel well.

True

False False

4. Jack has a stomach ache. 5. Jack wants some sun cream. True True

False

False

6. They decide to go home.

True

www.britishcouncil.org/learnenglishteens

© The British Council, 2012 The United Kingdom's international organisation for educational opportunities and cultural relations. We are registered in England as a charity.



Learn**English** Teens

Listening skills practice: Not feeling well - exercise

2. Check your understanding: gap fill

Complete the sentences with a word from the box.

feel	no	wear	thanks	
fine	got	can	home	l've

Gemma: I love picnics. Hey Jack, do you want another sandwich?
Jack: Urgh, no ¹
Gemma: Oh, go on there's cheese and tomato or egg.
Jack: No, really, I'm ²
Gemma: What about some chocolate cake?
Jack: Oh, ³ , thanks.
Gemma: What's wrong?
Jack: I don't ⁴ well.
Gemma: Yeah, you don't look too good.
Jack: I've ⁵ a headache.
Gemma: You're a bit red.
Jack: ⁶ I have some water?
Gemma: Yeah, sure, here you are.
Jack: Thanks.
Gemma: It's very hot today. Do you want some sun cream?
Jack: No, ⁷ got some, but can I ⁸ your hat?
Gemma: Yeah, here you are. Come on, let's get out of the sun. It's too hot.
Jack: Yeah, let's go ⁹

www.britishcouncil.org/learnenglishteens



3. Check your understanding: ordering

Learn**English** Teens Listening skills practice: Not feeling well - exercise

Write a number (1–6) to put the conversation in order.			
	No thanks no food, thanks.		
	I don't feel well. Can I have some water?		
	Thanks.		
	No food? What's wrong?		
	Ah, I love the beach! Do you want some bread and cheese?		
	Yes of course Here you are		

ח	81	_	_	_		_	_	а	_	
	IK	•	r		ш	c	c	ш	$\boldsymbol{\cap}$	n

Did you like the video? Can you answer Gemma's questions?

www.britishcouncil.org/learnenglishteens

© The British Council, 2012 The United Kingdom's international organisation for educational opportunities and cultural relations. We are registered in England as a charity.



Learn**English** Teens

Listening skills practice: At the shop - descriptors

At the shop

Gemma goes to the shop. She wants to buy a magazine.

Instructions - Do the preparation exercise first. Then listen to the audio (audio4 at the shop) from your SD card and do the tasks that follow. If you do not have the audio, you can read the transcript and do the tasks.

www.britishcouncil.org/learnenglishteens



Learn**English** Teens Listening skills practice: At the shop - transcript

Transcript for At the shop			
Shopkeeper: H	i. Can I help you?		
Gemma:	Hello. How much is this magazine?		
Shopkeeper:	Let's see Top Sounds, that's £1.99.		
Gemma:	OK, can I have the magazine and do you have a bottle of water?		
Shopkeeper:	Yes.		
Gemma:	Have you got cold ones?		
Shopkeeper:	Over there in the fridge. Is that everything?		
Gemma:	I think so. Oh and these sweets.		
Shopkeeper:	OK.		
Gemma:	How much is that?		
Shopkeeper:	That's £3.40, please.		
Gemma:	Here you are.		
Shopkeeper:	Thank you and there's £1.60 change. Would you like a bag?		
Gemma:	No, it's fine, thanks. Bye.		
Shopkeeper:	Bye.		
Shopkeeper:	Hi. Can I help you?		
Gemma:	Hello. H m is this magazine?		
Shopkeeper:	Let's see Top Sounds, that's £1.99.		
Gemma:	OK, c I h the magazine and d you h a bottle of water?		
Shopkeeper:	Yes.		
Gemma:	H you g cold ones?		
Shopkeeper:	Over there in the fridge. Is that everything?		
Gemma:	I t s Oh and these sweets.		
Shopkeeper:	OK.		
Gemma:	How m is that?		
Shopkeeper:	That's £3.40, please.		
Gemma:	H you a		
Shopkeeper:	Thank you and there's £1.60 change. Would you like a bag?		
Gemma:	No, it's f, t Bye.		

www.britishcouncil.org/learnenglishteens

Bye.

Shopkeeper:

© The British Council, 2012 The United Kingdom's international organisation for educational opportunities and cultural relations. We are registered in England as a charity.



Learn**English** Teens Listening skills practice: At the shop - exercise

Gemma goes to the shop.

Do the preparation exercise first. Then watch the video and follow the instructions to practise your

Preparation

Who says it, a customer or a shopkeeper? Put these phrases in the correct group.

A bottle of water, please.	Can I help you?	How much is this?	Would you like a bag?
Do you have a bottle of water?	Can I have a bottle of water?	That's £1.99.	Is that everything?

1. Check your understanding: multiple choice

Circle the correct option.

Circle the correct option.	
1. Gemma is talking to	a shopkeeper. a friend.
2. The magazine costs	£0.99. £1.99.
3. Gemma buys a bottle of	water. juice.
4. Gemma also buys some	chocolate. sweets.
5. It costs	£3.40 in total. £4.30 in total.
6. Gemma	wants a bag. vdoesn't need a bag.

www.britishcouncil.org/learnenglishteens

© The British Council, 2012 The United Kingdom's international organisation for educational opportunities and cultural relations. We are registered in England as a charity.

16 | At the shop At the shop | 17



Learn**English** Teens Listening skills practice: At the shop - exercise

2. Check your understanding: gap fill

Complete the dialogue with phrases from the box.

Have you got	Would you like	Is that everything				
No, it's fine	please	Can I help you	that's			
Shopkeeper: Hi. 1	Hi. ¹ ?					
Gemma: Hello. ²	Gemma: Hello. ² this magazine?					
Shopkeeper: Let's see	Top Sounds, ³		£1.99.			
Gemma: OK, can I have	the magazine and a bot	ttle of water?				
Shopkeeper: Yes.						
Gemma: ⁴	Gemma: ⁴ cold ones?					
Shopkeeper: Over there in the fridge. ⁵ ?						
Gemma: I think so. Oh and these sweets.						
Shopkeeper: OK.	Shopkeeper: OK.					
Gemma: How much is that?						
Shopkeeper: That's £3	Shopkeeper: That's £3.40, 6					
Gemma: Here you are.						
Shopkeeper: Thank you and there's £1.60 change. ⁷ a bag?						
Gemma: 8	mma: ⁸ , thanks. Bye.					
Shopkeeper: Bye.						

www.britishcouncil.org/learnenglishteens

© The British Council, 2012 The United Kingdom's international organisation for educational opportunities and cultural relations. We are registered in England as a charity.



Learn**English** Teens Listening skills practice: At the shop - exercise

	A: That's £2.00, please.
	A: These ones? Let me see they're £1.00.
	B: Yes, thanks.
	B: OK, can I have these sweets and a cola, please?
	A: Thanks a lot. Bye.
	A: Hi. Can I help you?
	A: Of course. Is that everything?
	B: Hi, how much are these sweets?
	B: Here you are. Thanks.
Discussion	on
What new	phrases have you learned from this video?



Learn**English** Teens

Listening skills practice: Online safety conversation - descriptors

Online safety conversation

Charlie is discussing something important with his mother. They are talking about online safety.

Instructions - Do the preparation exercise first. Then listen to the audio (audio 5 online safety conversation) from your SD card and do the tasks that follow. If you do not have the audio, you can read the transcript and do the tasks.

www.britishcouncil.org/learnenglishteens

© The British Council, 2012 The United Kingdom's international organisation for educational opportunities and cultural relations. We are registered in England as a charity

BRITISH **COUNCIL**

Learn**English** Teens

Listening skills practice: Online safety conversation - transcript

Transcript for Online safety conversation

Mum! That's my computer! Charlie:

I know, I know. Don't worry, I'm changing your privacy settings. Mum:

Privacy settings? Charlie:

Yes. There are privacy settings on your social networking sites. Your account is totally Mum:

public at the moment, and you're logged in!

Oh. What are the privacy settings for? Charlie:

To make you safe online. You want to be safe, don't you? And for the right people to Mum:

see your information, not EVERYONE.

Charlie: Everyone?

Mum: Yes. If you don't change your privacy settings, when you upload a photo, anyone can

see it. It's important to change them so only your friends can see them. You don't

want everyone to see everything, do you?

Charlie: No! But I can delete things, can't I?

Well, you can, but it's very difficult. Some things stay there forever. Mum:

That's really scary, Mum. Charlie:

Don't worry, but you must learn how to stay safe. You mustn't tell anyone your Mum:

password!

Charlie: I won't!

Mum: Crazy Charlie one two one, isn't it?

Charlie: Mum! Yes, it is. How ...

It's on your notebook. Right there. On your desk. It isn't a very secret place, is it? Mum:

Charlie: No. it isn't.

www.britishcouncil.org/learnenglishteens



Learn English Teens
Listening skills practice: Online safety conversation - exercise

Listen to the conversation and do the exercises to practise and improve your listening skills.

Preparation: matching

Match the words to make common phrases and write a-e next to the numbers 1-5.

1	privacy	a. site
2	social network	b. settings
3	log	c. a photo
4	upload	d. safe
5	stay	e. in

1. Check your understanding: true or false

Circle True or False for these sentences.

1.	Charlie's mother is doing something with his computer.	True	False
2.	Charlie isn't logged in at the moment.	True	False
3.	If you don't change your privacy settings, everyone can see your information.	True	False
4.	It is easy to delete everything you put online.	True	False
5.	Charlie's mother knows his password.	True	False
6.	Charlie's notebook is in a secret place.	True	False

2. Check your understanding: matching

Match the two parts of the sentence and write a–f next to the numbers 1–6.

1	 Charlie's account	a. is on his desk.
2	 Charlie's mum	b. is totally public.
3	 Anyone can	c. is in his notebook.
4	 CrazyCharlie121	d. see Charlie's photos.
5	 Charlie's password	e. wants him to be safe online
6	 Charlie's notebook	f. is Charlie's password.

www.britishcouncil.org/learnenglishteens

© The British Council, 2012 The United Kingdom's international organisation for educational opportunities and cultural relations. We are registered in England as a charity.



Learn**English** Teens
Listening skills practice: Study tips - descriptors

Study tips

Ben and Katy are best friends. Katy is helping Ben with some study tips.

Instructions - Do the preparation exercise first. Then listen to the audio (audio6 study tips) from your SD card and do the tasks that follow. If you do not have the audio, you can read the transcript and do the tasks.

www.britishcouncil.org/learnenglishteens



Learn**English** Teens

Listening skills practice: Study tips - transcript

Transcript for **Study tips**

You always get good marks at school. You're lucky! I study but I don't always get Ben:

good marks.

I'm not lucky! I know how to study. I always do three things. Do you want to know Katy:

Ben: Yeah, please!

OK, number one. Always study in a quiet place. Katy:

Ben: I usually study in my bedroom. It's very quiet.

Number two. Have a clear desk! Katy:

Ben: Right. A clear desk. My desk isn't clear. There are lots of papers and books and

pens on it.

Katy: Well, that isn't very good!

What's tip number three? Ben:

Katy: Have lots of breaks. I always study for thirty minutes. Then I have a break for five

minutes. I move my arms and legs and drink some water. Then I study again for

thirty minutes.

I never have a break. I sometimes study for two or three hours. Ben:

That isn't a good idea! It's important to get up and move your body. Katy:

Ben: OK. Thanks. Next time I think I can get good marks!

www.britishcouncil.org/learnenglishteens

© The British Council, 2012 The United Kingdom's international organisation for educational opportunities and cultural relations. We are registered in England as a charity.



Learn**English** Teens

Listening skills practice: Study tips - exercise

Listen to the conversation and do the exercises to practise and improve your listening skills.

Preparation: matching

always

Match the opposite adjectives and write a-f next to the numbers 1-6.

c. noisy

- good a. unlucky
- lucky b. untidy
- d. bad quiet
- clear e. unimportant
- important f. never

1. Check your understanding: multiple choice

Circle the best answer to these questions.

- 1. Ben ...
 - b. studies and does well. c. studies and doesn't do well. a. doesn't study
- 2. Ben usually studies ...
 - c. in his friend's house. a. in the library. b. at home.
- 3. On Ben's desk there are ...
 - b. pencils, books and pens.. c. a pencil case and pens. a. papers, books and pens.
- 4. Katy ...
 - a. has a break for thirty b. exercises for thirty c. studies for thirty minutes. minutes. minutes.
- 5. When Ben studies ...
 - a. he doesn't take breaks. b. he has a break for two or c. he has two or three breaks three hours. each hour.

www.britishcouncil.org/learnenglishteens



Learn**English** Teens Listening skills practice: Study tips - exercise

2. Check your understanding: grouping

Write the ideas in the correct group.

a. Study for two or three hours without a break	b. Get up and move your body	c. Stay in your chair when you take a break	d. Have lots of papers and books on your desk
e. Play loud music while you study	f. Take lots of breaks	g. Have a clear desk	h. Study in a quiet place

Good ideas	Bad ideas

3. Check your vocabulary: gap fill

Complete the sentences with a word from the box.

	good	body	quiet	three	legs	marks
1.	You always	get good	at	school!		
2.	I always do		things. Do y	ou want to know	them?	
3.	I usually stu	ıdy in my bedroc	om. It's very			
4.	I move my a	arms and	an	d drink some wa	ter.	
5.	It's importa	nt to get up and	move your			
6	Next time I	think I can get _		marks!		

© The British Council, 2012 The United Kingdom's international organisation for educational opportunities and cultural relations. We are registered in England as a charity.



Level 2

This section consists of eight different topics to help you develop your reading skills. You can also learn lots of new vocabulary. Enjoy doing the tasks and turn to the end of the booklet to check your answers.



www.britishcouncil.org/learnenglishteens



Reflection and **Moving Forward**

Glossary list

agreed - सहमतहुनु enough - पर्याप्त

allow - अनुमति दिनु opportunity - मौका essential - आवश्यक rest of - अरु बाँकी

delay - ढिलो गर्नु

1. What's the word?

Mobile Phone

MS-Word

MS-Power Point

Tablet

Headphone

Laptop



headphone









Read the stories of three EDGE club members, Ramila, Israt and Saima.



Ramija

Ramija, was a member of an EDGE club in Manikqanj, Bangladesh. She attended club sessions every week and developed her English and ICT skills. She then became a Peer Group Leader when she was 16.

In early 2013, Ramija's parents wanted her to get married, but she wanted to continue her schooling. She asked her mother to delay the marriage (to wait until she was older). However, her mother could not make decisions in her family because her father decided everything. Ramija spoke to her father directly. She

told him about what she had learnt in the EDGE clubs. She explained to him how she could use English and digital skills to earn money and pay for her education. Her father agreed to delay her marriage. Ramija stayed in school to class nine. She planned to get a job working with computers after finishing her education.



Saima

Saima came from a family of six children. Her parents were poor. She had never used a computer before. She didn't think she would have the opportunity. Her friends asked her to join an EDGE club. The club was near her house, so her parents allowed her to attend and to learn how to use a computer.

After attending the club Saima was able to use a computer. The owner of a computer centre in her community heard about Saima's new ICT skills, so he offered her a job in his shop. Saima started to work there part-time after school. She helped visitors

use the computers and created documents for them. She earned 2,000 Taka per month. This money was enough to pay for her education and she gave the rest of the money to her family.



Ishrat

Ishrat started in an EDGE club when she was 14. She had seen computers many times before but had never used one. She was afraid of using a computer but she wanted to learn. She heard about the clubs and asked to join.

After attending the EDGE club, Ishrat learnt essential IT tasks and how to use English in her everyday life. Before the club, Ishrat was very afraid and nervous about speaking English. Now she finds English much easier. She has also improved her school grades of English. In the future she wants to open a computer shop in her community and earn money from this.



	2.	Tick	(√) the	correct	t answer.
--	----	------	----	-------	---------	-----------

a.	Ramija	did	not	want	to	get	married	because	
----	--------	-----	-----	------	----	-----	---------	---------	--

- i) she wanted to continue her studies. ($\sqrt{}$)
- ii) she had a health problem.
- iii) she wanted to start a business.

b. Ramija became the Peer Group Leader when she was..........

- i) 14 years old.
- ii) 15 years old.
- iii) 16 years old.

c. Saima used her salary to......

- i) pay for her education.
- ii) buy expensive clothes.
- iii) make a house.

d. Before joining the EDGE club, Ishrat was afraid of

- i) making new friends.
- ii) riding a bicycle.
- iii) using a computer.

e. Ishrat's future plan is to open a

- i) computer shop.
- ii) tea shop.
- iii) toy shop.

3. Write True or False.

a.	Ramija's father agreed to let her marry later.	True
b.	Ramija wanted to work as a tailor after finishing her studies.	
C.	Saima's parents were rich.	
d.	Saima helped people who visited the computer center to use the computers.	
e.	After joining the EDGE club, Ishrat learned how to use English in her everyday life.	

4.	What	do you	ı think	you	are	good	at?	Choose	an	area	from	the	box	and	write	9
	some	senter	ices.													

तपाईंलाई आफु कुन कुरामा राम्रो हुनुहुन्छ जस्तो लाऽछ? तल दिईएका मध्य कुनै कुरा छान्नुहोस् र लेखनुहोस् ।

using computer	speaking English
playing games	writing stories
solving mathematical problems	

For example: I think I am good at speaking English. I can give answers in English in my class. I talk in English with my friends in the EDGE club.



Kalpana's Plans

Glossary list

successful - सफल emotional - आवनात्मक hard - कष्टप्रद/गाह्रो struggle - संघर्ष overcome - सामना गर्नु independent - स्वतन्त्र

1. Find the given jobs and circle them.

TAILOR	TEACHER	NURSE
DOCTOR	FARMER	DRIVER

V	R	D	Н	S	0	В	D	Р
Е	Т	0	А	Т	N	0	R	F
А	Е	С	Р	А	U	0	I	А
С	R	Т	Р	I	R	К	V	R
Н	Υ	0	Υ	L	S	S	E	М
Е	Е	R	М	0	E	М	R	E
R	S	Е	E	R	М	Е	I	R

Read the passage and answer the questions given below:



Kalpana's plans

Today Kalpana Saroj is successful and rich, but she was born in a very poor family. Her parents got her married when she was 12 years old. She left the village and moved to Mumbai. Life was hard for Kalpana. She had to work a lot and her husband and his family beat her and were very cruel. She was very unhappy. After some time, her father saved her. He took her back to the village, but she was very sad. She tried to commit suicide but she was saved again, this time by her aunt.



'The Kalpana before the suicide was very emotional and easily hurt. For her, there was nothing but darkness in life. When I got out of the hospital, I figured that if I have a life, it will have struggles and it is my job to face them.' says Kalpana. At the age of 16, Kalpana moved back to Mumbai and started working in a garment factory. Soon, she started her own tailoring business. It was successful. Next, she started a furniture shop. This was also successful.

Today Kalpana is the owner of a big company, Kamani Tubes. She says, 'Only you can find an answer to your problems.' Now, Kalpana wants to go back to her village in Akola and help the girls in the village get good jobs and become independent. In the future she plans to start a pilot

2.	Circle	the	wrong	word.	Write	the	correct	word.

		Correct Word
a.	Kalpana wants to help the boys in her village.	Girls
b.	Kalpana's family was very rich.	
C.	Kalpana's husband was kind.	
d.	Kalpana's mother brought her back to the village from her husband's house.	
e.	Kalpana worked in a chocolate factory at the age of 16.	

3. Answer the questions in short.

- a. What does Kalpana plan to do in the future?
 Start a management training school.
- b. At what age did Kalpana get married?

32 | Kalpana's Plans Kalpana's Plans | 33



c. Why was Kalpana	unhappy at her husband's house?
d. What is the name o	f Kalpana's company?
e. At what age did Kal	pana move back to Mumbai?
Imagine that you on the short	got a chance to meet Kalpana. What questions will you ask dialogue.
यदि तपाईंले कल्पनासँ संवाद लेखनुहोस् ।	ां भेट्ने मौका पाउनुभयो भने उनलाई के के प्रश्न सोध्नुहुन्छ? एउटा छोटो
For example: Me: Hello! How many Kalpana: There are mo	people are working in your company? ore than 500 people.

Planning a schedule: My future plans

Glossary list

ahead - अजाडि salary - तলब self defense - आਰਗ रक्षा cashier - पसल, कार्यालय आदिमा नगदको कारोबार गर्ने कर्मचारी attend - उपस्थित हुन्

1. Where do they work. Choose the word from the box.

post office shop bank a. Teacher - school b. Health Worker - c. Shopkeeper - d. Banker - e. Postman -	hotel		health post		school	
b. Health Worker - c. Shopkeeper - d. Banker -	post office		shop		bank	
	b. Health Workerc. Shopkeeperd. Banker	- - -		school		

Read about Rozeena's week.

I have a very busy week ahead. On Sunday morning, I am going to take a bus from Kathmandu to Hetauda. I am going to stay with my brother. He has just had a baby girl. On Tuesday, I'm going to take a taxi back to Kathmandu because I have my EDGE club meeting. I'm going to learn to use Microsoft Excel. I think computers are very interesting, and I love using the Internet to search for interesting stories and videos.

On Wednesday morning, I go to college and my part-time job. I am in my final year at college and I work in a school as a cashier. I like my job because I get a good salary and I enjoy using my computer skills. I speak in English with the children and teachers, and now I feel more confident.

On Friday, I start work early in the morning and in the afternoon I am going to attend a workshop at my college. The workshop is on self- defense. On Saturday I am going to the mall with my EDGE club friends. We are going to watch a movie and I'm excited about that!



a.	Rozena's aunt has a new baby.	False
b.	Rozena does not like computers.	
C.	Rozena works in a school.	
d.	Rozena does not speak in English to the children and teachers at the school.	
e.	Rozena is excited about going to the cinema with her EDGE club friends.	

3. Complete Rozeena's table for the week.

Day	Activity
a. Sunday	Going to Hetauda from Kathmandu.
b	Coming back to Kathmandu.
C	Go to college and part - time job
d	Starting work early in the morning and attending a workshop in the afternoon.
Saturday	e

4. What will you do next week? Write down four sentences.

	तपाईंको	अर्को	हप्ता	के	के	गर्ने	योजना	ਲ?	चार	वाक्यहरू	लेखनुहोस्	[
--	---------	-------	-------	----	----	-------	-------	----	-----	----------	-----------	---

For example: I am going to my EDGE club meeting on Tuesday.					

Ruma's Sister

Glossary list

tears - आँसु bruises - चोट torn - च्यातिएको husband - श्रीमान्/पति beat - पिट्नु expensive - महँगो

1. Find the given jobs and circle them.

MOTORBIKE	TELEVISION	MONEY
PHONE	CAR	GOLD

Т	R	S	Y	U	I	C	А	R	Р
А	D	М	0	N	Е	Υ	В	S	Υ
Т	Е	L	Е	V	I	S	I	0	N
G	I	L	0	М	0	N	Е	Υ	U
Т	Т	В	М	Р	Н	0	N	Е	N
М	0	Т	0	R	В	I	K	Е	N



Read the passage and answer the questions given below:

Ruma wakes up to hear her mother crying. Tears are streaming down her face. She doesn't understand what has happened. Her father is sitting by the door, looking at the sky with his tired, sad eyes. She doesn't know what to do. She goes out and sees her sister, Sharmin,sitting in the kitchen. Ruma didn't expect to see her here. Her sister went back to her husband's house just yesterday, and today she's back again. She's wearing a torn dirty dress, and looking down at the ground. The bruises on her face and hands tell Ruma everything. Sharmin's husband beat her.

This is not the first time Sharmin's husband has beaten her. He's beaten her many times before. Once he beat her for a TV, another time for a mobile phone and another time for money. This time he wants a motorbike. Every time he beats her sister, Ruma's father gives him what he wants. It is not easy for their poor father to buy these things. How can Ruma's father buy a motorbike now? It's too expensive. The poor farmer has tried to buy happiness for his daughter by buying her husband a colour TV, a mobile phone and many more things, but it has not helped. Ruma understands it is not the right thing to do. Her father can't buy happiness for his daughter by giving more dowry. They have to do something.

2 Write true or fa	aı	se.
--------------------	----	-----

a.	Ruma's father is sitting in the kitchen.	False
b.	He is very happy.	
C.	Ruma's mother is sad.	
d.	Ruma's sister, Sharmin, is wearing clean clothes.	
e.	Sharmin's husband beat her.	

3. Circle the correct answer.

a. What is Ruma's sister's name?

- i. Suman
- ii. (Sharmin
- iii. Shaheen

b. How many times did her husband beat Ruma's sister?

- i. once
- ii. twice
- iii. many times

38 | Ruma

c. What does the husband want now?

- i. a TV
- ii. a mobile phone
- iii. a motorbike

d. Ruma's father can't buy a motorcycle because ...

- i. he doesn't want to buy it.
- ii. he doesn't have any money.
- iii. he wants to buy a TV.

4. Look at the two pictures. Write down which one you think shows equality. Why? यी दुई चित्रहरु हेर्नुहोस् । कुन चित्रले समानता देखाँ उष्ठ ? किन? लेखनुहोस् ।





s Sister	Ruma's Sister	39 '




Jhamak Ghimire's story

Glossary list

cerebral palsy - मिरतष्क पक्षचात/दिमागको भागको क्षति repeat - दोहोऱ्याउने journalist - पत्रकार communicate - कुराकानी गर्नु beat - पिट्नु bled - रगत बग्नु alphabet - वर्णमाला award - पुरस्कार

1. Where do they work. Choose the word from the box.



Read the passage about Jhamak Ghimire and answer the questions given below.



This is Jhamak Ghimire. She has an illness called cerebral palsy. She can't move her hands or her arms very well. She was born into a poor family in a village in Nepal. When she was small, her parents could not help her. The people in the village were cruel to her and called her 'snake', because she didn't walk, she crawled on her stomach. Jhamak was very sad, but she was alive. She could think, hear and she wanted to talk. She wanted to write and communicate with others. She wanted to go to school.

Jhamak wants to communicate, but she can't. She can't speak and she can't write. She wants to go to school, but she can't. In her village people like her can't go to school, so she decides to learn to read and write at home. Her young sister reads and says the letters of the alphabet with her father. But Jhamak can't say them because she has no voice. She listens and repeats each letter in her mind twice, three times and even more. She also follows her sister when she writes. She wants a notebook to write on but her parents do not give her one. Soon she starts writing letters with her feet. She writes the first letter of the Nepali alphabet, 'ka', in the dust on the ground. She is so happy and rewrites the letter many times in the dust and on rocks, using water from the leaves. She wants her family to see it but no one sees that she has written it. One day her parents beat her. They say writing on the ground will bring bad luck.

2 V	۷r	ite true or false.	
а	۱.	Jhamak could talk to other people	False
b).	Jhamak wanted to learn to read and write.	
С	·-	Jhamak went to school to learn to read and write.	
d	l.	Jhamak's parents were happy when they saw her writing on the ground.	
е	<u>)</u> .	The villagers were kind to Jhamak.	
3. (Cir	cle the correct answer.	
а	۱.	Jhamak listened to her $\underline{\textbf{sister}}$ reading and saying the letters. (sister	/mother)
b).	Jhamak has written poetry books. (two/four)	
С	.	Jhamak has won prizes. (nine/ten)	
C	l.	Now Jhamak is a (nurse/journalist)	
е	<u>)</u> .	Jhamak used her to write. (hands/feet)	
1. ŀ	Но	w do you take care of your body? Write five ways.	
C	ıuı	ईं आफ्नो शरीरको हेरचाह कसरी गर्नुहुन्छ? पाँच तरिका लेरुनुहोस् ।)	
or	e	xample: I eat healthy food.	



Who Does What?

Glossary list

groceries - किरानाको सामान get dressed - लुगा लगाउनु breakfast - बिहानको স্বাजा shop (verb) - पसल जानु make bed - ओख्यान मिलाउनु make a mess - फोहोर সূর্বু

1. Look at the picture. What is happening? (Remember to use –ing form of the verb (eg: playing, singing etc.)

cook	write	play	carry
watch	stand	sleep	



a.	The	airl	is	wate	ching	ı TV.
•		3			99	,

Э.	The woman is	the baby
C.	The big girl is	·
d.	The man is	·
Э.	The boy is	

Preethi is talking about her family. Read the text and answer the questions below.

Hi. My name is Preethi. I've got a big family – my parents, my two sisters and two brothers. My mother works in an office and my father works in a bank. We all help with the housework. My mother shops and buys groceries. I help with taking care of my sisters. Before he goes to work, my father cooks breakfast and helps my brothers get dressed for school. My brothers make their beds and wash the dishes. My sisters are very young so they can't do anything except make a mess!

2. W	rite True or False.	
a.b.c.d.e.	Preethi's father is a teacher. Preethi's mother stays at home. Preethi's father doesn't help in the house. Preethi's brothers cook and clean. Preethi's sisters are very young.	False
สน	rite down the works you do at home. गाईंको आफ्नो घरमा के के काम गर्नुहुन्छ? लेरन्नुहोस् । or example: I wash my clothes	
_		

Who Does What? Who Does What? | 43



Struggle to Success

Glossary list

business - व्यापार famous - प्रख्यात

training - तालिम successful - सफल strong minded - दूढ bael - एक प्रकारको फल (बेल)

1. Unscramble the word.







a. ebal – bael

b. efstor-

c.erramiga-







e.emnow-

Read the story about Sita and answer the questions given below.

My name is Sita. I live in Sunaul in Nawalparsi in Nepal. When I was 12 years old, I got married. My husband was 15 years older than me. We were very poor at that time. I was not able to send my children to school. I was always sad. I wanted to do some business. But I did not have any skill or training. One day, I heard that the Community Forest Group (CFG) was going to give some training to women. The members of the CFG had a meeting. I went to the meeting. After that, we talked about different plans for business.

Our forests were full of beal fruit. We decided to make beal juice and sell it. The CFG gave us the material for making juice and also gave us the training. After that, my friends and I started our own business. In the beginning, it was difficult to sell the juice. Some of my friends left the business. But I was strong-minded. I believed that women should earn and I wanted to be successful.

I asked many groups organisations for help. The forestry office saw that I was working hard. They helped us to buy machines. Slowly the business got better. Poor women from our community got a chance to work in our business. Today we are doing this business with ten other women as partners. I am earning money and can send my children to school. Today our bael juice has made Nawalparsi famous. I feel very happy and proud. Struggle leads to success.

2	Wr	ite true or false.	
	a.	Sita lives in Bangladesh.	False
	b.	She got married when she was 15.	
	C.	She was sad because she wanted to go to school.	
	d.	The CFG did not help the women.	
	e.	The forestry office helped Sita to buy machines.	
3.	Со	mplete the sentences with the correct words from th	e brackets.
	a.	Sita could not send her children to good school. (hospital / school))
	b.	The forests were full of (mango / bael) fruit.	
	C.	The CFG gave them (material / machines) for	making juice.
	d.	In the beginning it was (easy / difficult) to sell	the juice.
	e.	Sita believed that women should (earn / stay at home).
4.	Wr	ite down five things we should do to get a good job.	
	रावृ	वो काम पाउन हामीले के के ठार्नु पर्छ, पाँच कुरा लेखनुहोस् ।	
	For	example: We must learn digital skills	



Change Is Possible

Glossary list

sold - बेचिएको

slave - दास

salary - तলৰ

rescued - उद्धार गरिएको

1. Where do they work. Choose the word from the box.

doctor	hairdresser	driver
pilot	dentist	teacher



a. driver







Read the story about Suma and answer the given questions.

When Suma was nine years old, her parents sold her to a farm owner. Suma became a kamlari or bonded labourer. This means that she had to do what her master told her. She was a slave. She was just a child and had to work very hard. She did not get a salary for the work she did. But Suma could sing and her singing helped her become happy even when the work was difficult. After six years as a kamlari, Suma was rescued. She was so happy so could start studying again. She worked hard and became a Community Medical Assistant. She wants to open a health care centre in her village.

2	Ciı	cle the wrong word. Write the correct word.	
	a.	Suma was paid for the work she did	True
	b.	Suma loved singing.	
	c.	Suma's life as a kamlari was easy.	
	d.	Today Suma works as a kamlari.	
	e.	Suma wants to work in a big city.	
3.	W	rite down what job you want to do in future and why?	
	तप	ाईं भविष्यमा के काम गर्न चाहनुहुन्छ र किन, लेखनुहोस् ।	



Level 3

This section consists of six different topics to help you become even better readers. You can also learn lots of new vocabulary. Enjoy doing the tasks and turn to the end of the booklet to check your answers.



Life Skills: Critical **Thinking**

Glossary list

argument - तर्क/बहस interrupt - अवरोध गर्नु

respect - आदर solve - समाधान hug - अंगालो हाल्नु carefully - ध्यानपूर्वक handshake - हात मिलाउनु

listen - सुन्नु

1. Fill in the missing letters.

a. I have a cousin sister.

b. I have a small b__ o__h___r in my family.

c My big s_s_e_ is taller than me.

d. My f t e is handsome.

e. My m t e is beautiful.

Read Rozena and Ferhana's views on arguing with their friends or family and answer the given questions.



My cousins and I are always arguing. I am elder to them so I feel they should listen to me. Sometimes, when I am wrong in an argument I don't like to say so. They still need to respect me. I either shout at them to listen to me or I stop speaking to my cousins and walk away. After some hours or days we start talking again.

Rozena



It's normal for me and my brother to argue! I argue with my friends too! But it is important for me to try and solve our arguments. I wait till we are both less angry, then I calmly ask them what is making them angry. I listen carefully to what they have to say. I ask some questions to understand how they feel. I try not to interrupt when they answer. Then I explain what made me angry and how I felt hurt by it. We try to Find a solution to the argument together. We usually end our discussion with a hug or a handshake. Sometimes, I can't solve all my arguments, but I always try!

Ferhana

2. Circle the correct word.

For example: Ferhana does not **listen** / **interrupt**) when her friends answer.

- b. Rozena always argues with her **parents** / **cousins**.
- c. Rozena feels that her cousins should **respect** / **scold** her.
- d. Ferhana argues with her **brother** / **sister** and friends.
- e. Ferhana tries to find a solution to the argument **alone / together** with her friends.

3. Write three things that Ferhana does to solve an argument.

फरहानाले बहसको समाधान गर्न के के गर्छिन? तीन कुरा लेख्नुहोस्

For example: She waits until they are less angry.

4. Write three things you do to keep yourself happy.

तपाईँ आफु खुशी रहन के गर्नु हुन्छ, तीन कुरा लेखनुहोस्)

For example: I spend a lot of time with my family and friends.



Healthy Body, Healthy Mind

Glossary list

mental health - मानिसक separate - फरक

physical health - গাৰ্থীবিক स्वास्थ्य affect - असर

develop - विकास stretches - जिउ तन्काउने व्यायाम

1. What are they doing? Choose and write from the box.

doing yoga swimming

hiking

running

playing cricket


playing tennis



a. . She is hiking.



b. She is



c. She is



d. She is



e. They are

Read the text below on healthy body and healthy and answer the given questions.

Being active is great for your physical health and Fitness. However, did you know that it can also be good for your mental health? People sometimes think that the body and brain are separate. This is not true. Being active can make you feel better physically and mentally.

Poor physical health may mean you are more likely to develop mental health problems. Similarly, if you have poor mental health, this may affect your physical health.

Hopefully, in the future, more and more doctors and nurses will link the two. But there is a lot that you can do to help yourself. This does not mean spending hours and hours in the gym every day. 'Physical activity' means any movement of your body. This might mean walking to college rather than taking the bus. It could mean walking quickly rather than walking slowly. You can also do lots of exercise in your house as well – for example, stretches, skipping, sit-ups, press-ups and running on the spot.

2. Write True or False.

- a. We must spend a lot of time doing exercise if we want to keep ourselves healthy. False
- b. If we are physically unhealthy, we may also be mentally unhealthy.
- c. We cannot do any exercise at our house.
- d. Walking can be one of the ways to keep ourselves healthy.
- e. Being active is good for our body and brain.

3. Write some suggestions that you can give to these girls.

यी केटीहरुलाई तपाईंले के के सुकावहरु दिनुहुन्छ? लेखनुहोस्)



Because I have to run my business, I don't have a lot of time for sports. I don't do much.

For example: Manage your time in the morning.





I don't really play much sports. Nobody in my family does. It's not good for girls when they become teenagers.

4.	Write three types of exercise you can do to keep yourself healthy. For example: I play badminton.

Life Skills Self **Care: Period Count**

Glossary list

hot water bottle - सेवन प्रयोग गरिने तातो पानीको ब्याग

period - महिनावारी

1. Write the words.

fruit

hot water bag

sanitary pad

milk















2. Read the table on Rozena's period and answer the questions.

Asoj 2077B.S.							
Sunday	Monday	Tuesday	Wednesday Thursday		Friday	Saturday	
				1	2	3	
4	5	6	7	8	9	10	
11	12	13	14	15	16	17	
18	19	20	21	22	23	24	
25	26	27	28	29	30		

Kartik 2077 B.S.

Sunday	Monday	Tuesday	Wednesday	Thursday	Friday	Saturday
						1
2	3	4	5	6	7	8
9	10	11	12	13	14	15
16	17	18	19	20	21	22
23	24	25	26	27	28	29
30						

Period days

a.	On which day did Rozena's period start in Asoj?
	Saturday
b.	How many days did Rozena's period last in Asoj?
C.	On which day did Rozena's period start in Kartik?
d.	On which date did Rozena's period start in Kartik?
e.	How much time was there between her periods?
महि	ite five ways to stay clean and healthy during periods. जावारी हुँदा सफा र स्वस्थ रहन गरिने पाँच कुरा लेखनुहोस् example: Change pads regularly.
b.	
IJ.	
C.	
d.	



Relationships

Glossary list

honest - ईमान्दार wedding - विवाह

fair - सुन्दर, राम्रो positive - सकारात्मक social media - सामाजिक सञ्जाल truthful - सत्यवादी, ईमान्दार

magazine - पत्र पत्रिका

What's the word?

1. Write the word under the pictures.

sad

happy


angry

afraid

confused

hungry

surprised




a. afraid











Read Monica, Ruma and Ferhana's descriptions on being honest online and answer the given questions.



Monica

Sometimes, people are not honest online. Two of my friends are always posting selfies. But they look different in real life. I don't know why they do that! They want to look fair and have clear skin. It looks like they use photo editing apps. It is these magazines and social media full of beautiful and handsome models and film stars – it's not real!



Ruma

I know a friend who told all her Facebook friends that she got 98% in her exams. When actually I know she got 75%. She wanted to show she is clever. Also her parents want her to get married soon. They want her to show that she has a good family. It's so sad!



Ferhana

My elder sister's friend Shalia got married two years ago. Shalia posted pictures of her wedding on Facebook and Instagram. I wanted a dream wedding like that! A few years later, Shalia and her husband posted photos of their Dubai holiday. They looked so happy and positive. But I am not sure if Shalia is being truthful - my sister tells me Shalia and her husband are unhappy and fight a lot.

| Relationships Relationships | 59



2. Fill in the blanks with the words given in the box.

honest	photo editing apps	clever	wedding	social media	unhappy
a Sometime	es people are not honest	· online			
		-	d booutiful		
	seto				
c. Shalia pos	sted pictures of her		on Faceboo	ok and Instagram.	
d. Shalia and	d her husband are		and fight a lo	ot.	
e. Magazine:	s and	are full o	f beautiful and	d handsome models	S.
. When do	you do the followin	g? Write:	sometime	s / always / ne\	ver
Use Faceboo	ok			nev	/er
Send emails					
Take photos					
·					
Use WhatsA					
Read online	news				
Call friends					
. How do y	ou stay safe online?	? Write th	ree ways.		
	नेट वा अन्य संचारका व । तीन तरिका लेखनुहोस्		ाग गर्दा कस	री आफूलाई सुरक्षि	ন रारःनुहुन्छ?
9	e: I do not share my pa		h my friends.		

Right to Education

Glossary list			
interview - अन्तरवार्ता	observation - अवलोकन	focus group - लक्षित समूह	period - महिनावारी

1. Find the words and circle them

TOILET	HOMEWORK	TEACH	ER SIST	ERS	STUDENT	PARENTS
			I	I		
А	Т	В	V	S	S	Н
S	E	S	Т	I	Р	0
Т	А	Z	0	S	А	М
U	С	U	I	Т	R	E
D	Н	R	L	Е	E	W
E	E	N	Е	R	N	0
N	R	I	Т	S	Т	R
Т	Υ	K	Υ	R	S	К



Read and answer.

an interview: asking a person questions about an important topic focus group: a small discussion group where people share their views about a topic important to them observation: when you carefully write down what you watch and listen to

Methods:

We interviewed the school principal, Mr Gopal, for 30 minutes.

We had one focus group of four teachers, and another focus group with seven students.

We also spent two days doing observations of teachers teaching in the school classrooms.

Main Findings:

- The number of boys and girls was mostly from standards 1–3, but in standards 4 and 5 there were more boys than girls.
- There were not enough toilets for girls. Sarita said she has to wait in line for the toilet at break time. Arita and Aishwarya agreed. When the girls get their period, they don't come to school as there are not enough toilets or they are not clean.
- All the students, and three of the teachers, said that classes were too long (60 minutes), and that they should be 40 minutes.
- Teacher attendance was quite good. However, Mr Gopal said that some teachers were late for lessons. Many of the students said the same thing.
- All the teachers said that parents were interested in helping their children with homework.

2. Underline the correct answer.

- a. In classes 4 and 5, there were more boys / girls.
- b. The girls do not come to school when they get their periods because there are not enough sanitary pads / toilets.
- c. The students want the classes to be for 40 / 60 minutes.
- d. All / Some teachers were late for lessons.
- e. **Parents / Neighbours** wanted to help the children with homework.

3.	Wr	rite short answers.					
	a.	How long was the principal interviewed for?					
		30 minutes					
	b.	b. How many days were spent for observation of teachers teaching in the classrooms?					
	C.	Who said that they have to wait in line for the toilet during break time?					
	d.	Are the toilets in the school clean?					
	e.	How many teachers said that the classes were too long?					
4.		you go to school or not when you have your periods? Write your reasons. ईं मिहनावारी भएको बेलामा पनि स्कूल जानुहुन्छ कि जानुहुँदैन? किन, लेरनुहोस् ।					

62 | Right to Education Right to Education | 63



Life Skills: Time Management

Glossary list

conversation - कुराकानी cheaper - सस्तो

busy - व्यस्त lunchtime - ঝানা মান্য stretch - तन्काउनु tired - थकित

What's the time?

1. Write the given time in digits.



a. **7:15**











Read the conversation and answer the given questions.

One girl is Monica and the other one is Ruma.

Monica

Ruma



Do you do much exercise Ruma?

Not really. I don't have the time. Every day I work from 8:30 to 5:30.





What about in the evenings?

I have coding club two evenings a week. I also have things I have to do at home.





I know it's so difficult. But there are still ways you can keep fit, even if you are busy.







For example, how do you get to work?

I take a bus from near my house. Then I have to change and get another bus.





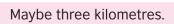
How long does that take you?

About 45 minutes. I sometimes have to wait quite a long time for the buses.





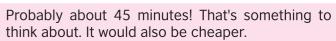
How far is it from your house to the office?







How long would it take you to walk there?







What do you do at lunchtime?

Usually I don't do anything. I sit and eat my lunch and check my phone.





Me too. But I also do 'desk gym'.





When you do exercises at your desk. You can just move your head from side to side or stretch your arms. It helps a lot. You feel much better in the afternoon.



Desk gym? What's that?



7	// "	111/0		0		010	~ N .	110	
	- 1 -	ive	- I	16 3	г п	200	■ NA	/ (_	I 🜭
	- 🕶		21			un	12 VI	/ 🕓	

a.	Why doesn't Ruma do much exercise? She has no time.
b.	Is Ruma free in the evening?
C.	How long does it take Ruma to get to work by bus?
d.	What does Ruma do at lunchtime?
e.	Who does 'desk gym'?

2. Write True or False.

a.	Ruma works in her office for six hours.	False
b.	Monica thinks that we can keep ourselves fit, even if we are busy.	
C.	Ruma's office is five kilometers away from her house.	
d.	Monica suggests Ruma to go to office on foot.	
e.	Doing 'desk gym' helps Monica to feel better.	

3. Write down what you do on Saturdays.

Time	Activities
For example:	
8 am	I get up at 8 am.
	I sleep.

Answers - Level 1

Introducing a friend - exercises

Preparation

- 1. Hi, I'm Pablo.
- 2. Hi. How are you?
- 3. Where are you from?
- 4. Nice to meet you.

1. Check your understanding: gap fill

- 1. Sumi
- 2. Greta
- 3. Pablo

2. Check your understanding: gap fill

Sumi: Hi, Pablo. How are you? Pablo: Hi, Sumi. I'm fine, thanks.

Sumi: Pablo, this is Greta. Pablo: Hi, Greta. I'm Pablo. Greta: Hi. How are you?

Pablo: I'm fine, thanks. Where are you from, Greta? Greta: I'm from Germany. Where are you from? Pablo: I'm from Argentina. Nice to meet you.

Greta: Nice to meet you too.

Meeting people – exercises

Preparation

- 1. Are you OK? 5. My birthday is in November. 2. I'm new at this school. 6. What class are you in?
- 3. What's your name? 7. I am lost.
- 4. How do you spell it? 8. I don't know yet.



1. Check your understanding: true or false

1. True	4. False
2. False	5. True
3. True	6. True

2. Check your understanding: ordering

4	I need to go to the library. Do you know where it is?
3	Where do you need to go?
5	Yes, I do. I'm going to the library now. Let's go together.
7	No problem. Come with me.
1	Hi, how are you?
6	Really? OK, great! Thank you!
2	Hello. I'm OK, thanks but I'm lost.

3. Check your understanding: gap fill

1.	don't	4. in
2.	spell	5. birthday
3.	year	6. am

Not feeling well – exercises

Preparation

1. c	3. c
2. a	4. t

1. Check your understanding: true or false

1. True	4. False
2. False	5. False
3. True	6. True

2. Check your understanding: gap fill

1. thanks	6. Can
2. fine	7. l've
3. no	8. wear
4. feel	9. home

5. got

3. Check your understanding: ordering

- 1. Ah, I love the beach! Do you want some bread and cheese?
- 2. No thanks ... no food, thanks.
- 3. No food? What's wrong?
- 4. I don't feel well. Can I have some water?
- 5. Yes, of course. Here you are.
- 6. Thanks.

At the shop – exercises

Preparation

A customer	A shopkeeper	
A bottle of water, please.	Can I help you?	
How much is this?	Would you like a bag?	
Do you have a bottle of water?	That's £1.99.	
Can I have a bottle of water?	Is that everything?	

1. Check your understanding: multiple choice

 a shopkeeper. 	4. sweets.
2. £1.99.	5. £3.40 in total.
3. water.	6. doesn't need a bag.

2. Check your understanding: gap fill

1. Can I help you	5. Is that everything
2. How much is	6. please
3. that's	7. Would you like
4. Have you got	8. No, it's fine

3. Check your understanding: ordering

- 1. A: Hi. Can I help you?
- 2. B: Hi, how much are these sweets?
- 3. A: These ones? Let me see ... they're £1.00.
- 4. B: OK, can I have these sweets and a cola, please?
- 5. A: Of course. Is that everything?
- 6. B: Yes, thanks.
- 7. A: That's £2.00, please.
- 8. B: Here you are. Thanks.
- 9. A: Thanks a lot. Bye.



Online safety conversation – exercises

Preparation

1. b	4. c
2. a	5. c
3. e	

1. Check your understanding: true or false

1. True	4. False	
2. False	5. True	
3. True	6. False	

2. Check your understanding: matching

1. b	4. f
2. e	5. c
3. d	6. a

Answers to Study tips – exercises

Preparation

1. d	4. c
2. a	5. b
3. f	6. e

1. Check your understanding: multiple choice

1. c	4. c
2. b	5. a
3 a	

2. Check your understanding: grouping

Good ideas	Bad ideas
b.	a.
f.	C.
g.	d.
h.	e.

3. Check your vocabulary: gap fill

1. marks	4. legs
2. three	5. body
3. quiet	6. good

Answers - Level 2

Reflection and Moving Forward

1	b. Ms-Power Point	c. Ms-Word	d. laptop	e. mobile phone
2	b. ii	c. i	d. iii	e. i
3	b. False	c. False	d. True	e. True

Kalpana's Plan

1.

\overline{T}	R	D	Н	S	0	В	D	Р
E \	Т	0	А	T	N	0	R	F
А	Е	С	Р	A	U	0	I	A
С	R	Т	Р	I	R	K	V	R
Н	Υ	0	Υ	L	S	S	E /	М
E	Е	R	М	0	E /	М	R	E /
R	S	Е	Е	R	M	Е	I	R

2. b. rich-poor c. kind-cruel d. mother-father e. chocolate-garment

3. b. At the age of 12

c. Any one of these

She had to work a lot.

She had to work hard.

Her husband and his family beat her.

Her husband and his family were very cruel.

- d. Kamani tubes
- e. At the age of 16



Planning A Schedule: My Future Plans

1 b. health post

c. shop

e. post office

2 b. False

3. b. Tuesday

c. True c. Wednesday

d. False d. Friday

d. bank

e. True

Ruma's Sister

2. b. False

1. motorbike

television

c. True

money d. False

phone e. True

car gold

e. Going to the mall / going to watch a movie.

3. b. iii

c. iii

d. ii

Jhamak Ghimire's Story

1. eyes-see

nose-smell

ears-hear d. False

legs-walk e. False

2. b. True 3 b. four

c. nine

c. False

d. journalist

e. feet

Who Does What?

1 b. carrying

c. writing

c. False

d. cooking

d. False

e. playing e. True

2 b. False

Struggle To Success

1. b. forest

c. marriage

c. False

d. juice

2. b. False 3. b. bael

c. machine

d. False d. difficult e. True e. earn

e. women

Change Is Possible

1. b. dentist

2. b. True

d. pilot

d. False

e. doctor

c. hairdresser

c. False

e. False

Answers - Level 3

Critical Thinking

1 b. brother

c. sister

d. father

e. mother

2 b. cousins

c. respect

d. brother

e. together with her friends

3. Any three of these.

She calmly asks them what is making them angry.

She listens carefully to what they have to say.

She asks some questions to understand how they feel.

She tries not to interrupt when they answer.

She explains what made her angry and how she felt hurt by it.

She tries to find solution to the argument together with her friends.

She and her friends end discussion with a hug or a handshake.

Healthy Body, Healthy Mind

1 b. playing tennis

c. running

d. playing cricket

e. doing yoga

2 b. True

c. False

d. True

e. True

Life Skills Self Care: Period Count

1 a. sanitary pad

b. fruit

c. Friday

c. hot water bag d. 21st Kartik

d. girls e. school

e. 27

NOTE:

2 b. 5

तपाईंको महिनावारी चक्रको अवधि कित लामो छ भन्ने जणना जर्न तपाईंको अन्तिम महिनावारी चक्रको दिन १ बाट शुरु जर्नुहोस् र तपाईंको फेरी रक्तस्राव शुरु हुनुभन्दा अधिको अन्तिम दिनसम्म जोइनुहोस् ।

(उदाहरण: यहाँ असोज २४ देखि कार्तिक २०)



Relationships

1 b. happy

c. angry

d. sad

e. surprised

f. confused

2 b. photo editing app

c. wedding

d. unhappy e. social media

Right To Education

1.

А	T	В	V	S	S	H
S	E	S	T	I	P	0
T	А	Z	0	S	A	М
U	С	U	I	Т	R	E
D	Н	R	L	E	E	W
Е	E	N	E	R	N	0
N	R	I	T	S	Т	R
T	Υ	K	Y	R	S	K

2 b. toilets

c. 40

d. Some

d. No

e. Parents e. Three

f. 1:00

3 b. Two

c. Sarita

Time Management

1 b. 3:45 2 b. No

c. 7:02

d. 4:05

e. 5:30

d. sits and eats lunch and checks her phone

e. Monica

3 b. True

c. False

c. 45 minutes

d. True

e. True

English and Digital for Girls' Education (EDGE)

The British Council's English and Digital for Girls' Education (EDGE) programme is one of the components of the wider SfS-II programme which aims to improve the life prospects of adolescent girls in socioeconomically marginalised communities in Nepal. The programme enhances participants' English profi ciency, digital skills and awareness of social issues. As a result, they will be able to make more informed and independent life choices, as is their right, in order to contribute more fully to the family, the economy and the society. The project, prior to the COVID-19 pandemic, was being delivered through after-school clubs which are 'safe-spaces' in their communities.

Since the beginning of 2020, the whole world has been affected by the global COVID-19 pandemic, which has also affected Nepal. Now, more than ever, girls' education will face more challenges due to this situation. As girls are "go-to persons" for domestic support, they have lesser access to a supportive learning environment. According to the latest information from UNICEF, it is estimated that 23 million children, majority of them being girls, will likely drop out of school as a result of this pandemic and developing countries will be hit the hardest.

The government of Nepal has recently endorsed a set of guidelines that support an alternative approach to learning which includes learning through TV, radio and print materials. This booklet is prepared to bridge the learning gaps resulting from this crisis and aims to support remote learning of English and other social issues in order to build the confi dence and skills of young girls to not just read about and understand real life issues but also to prepare them to return to school later.

For further information:

British Council Lainchaur, PO Box 640 Kathmandu, Nepal. Tel: + 977 1 4237700 www.britishcouncil.org.np

©British Council 2021

The British Council is the United Kingdom's international organisation for cultural relations and educational opportunities.